Under Development

Mass production

High Power Emitter LED P/N:EGNH3EEC (Green)



ATTENTION

OBSERVE PRECAUTIONS
FOR HANDLING
ELECTROSTATIC
DISCHARGE
SENSITIVE
DEVICES



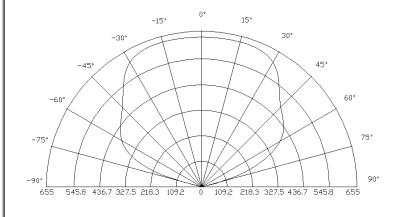
Features

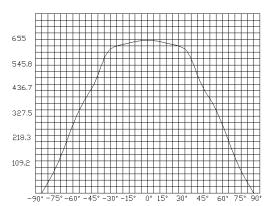
- Long operating life
- Highest flux
- Available in Green
- Lambertian radiation pattern
- More energy efficient than incandescent and most halogen lamps
- Low voltage DC operated
- Cool beam, safe to the touch
- Instant light (less than 100ns)
- Fully dimmable
- No UV
- Superior ESD protection
- Eutectic die bonding
- RoHS compliant

Applications

- Reading lights (car, bus, aircraft)
- LCD Backlights/light Guides
- Fiber optic alternative/ Decorative /
 Entertainment
- Mini-accent/Up lighters/Down lighters/
 Orientation
- Indoor/Outdoor commercial and Residential Architectural
- Cove/Under shelf/Task
- Bollards/Security/Garden
- Portable (flashlight, bicycle)
- Edge-lit signs (Exit, point of sale)
- Automotive Exit (Stop-Tail-Turn,CHMSL, Mirror Side Repeat)
- Traffic signaling / Beacons / RailCrossing and Wayside

Radiation Pattern







Under Development	
Mass production	•

High Power Emitter LED P/N:EGNH3EEC (Green)

Typical Optical/ Electrical Characteristics @T_J=25℃

Item	Symbol	Condition	Min.	n. Typ. N		Unit			
Forward Voltage	V _F	IF=800mA	F=800mA 3.0 3.8		3.8	V			
Reverse Current	I _R	I _R VR=5v 50		50	uA				
50% Power Angle	201/2	IF=800mA 130 1		160	deg				
Luminous Intensity	φν	IF=800mA	0mA 87.4 99.7			lm			
Recommend Forward Current	I _F			800		mA			
Wave Length	λ_{d}	IF=800mA	515		530	nm			
Thermal Resistance, Junction to Case	RJP	IF=800mA		10		°C/w			
The sample delivers goods data									
Item	Symbol	Condition	Min.	Avg.	Max.	Unit			
Luminous Intensity	φν					lm			
50% Power Angle	201/2	IF-000m A				deg			
Forward Voltage	V_{F}	IF=800mA				٧			
Wave Length	λ_{d}					nm			

Notes:

- 1. Tolerance of measurement of forward voltage±0.1V.
- 2. Tolerance of measurement of peak Wavelength±2.0nm.
- 3. Tolerance of measurement of luminous intensity±15%.

Absolute Maximum Rating

Item	Symbol	Absolute Maximum Rating	Unit	
Forward Current	I _F	800	mA	
Peak Forward Current*	I _{FP}	1000	mA	
Reverse Voltage	V_R	5	V	
Power Dissipation	P_D	3000	mW	
Electrostatic discharge	E _{SD}	±2000	V	
Operation Temperature	T _{OPR}	-40~+80	${\mathbb C}$	
Storage Temperature	T_{STG}	-40~+100	$^{\circ}$ C	
Lead Soldering Temperature*	T _{SOL}	Max. 260℃ for 3sec Max.		

^{*}IFP Conditions: Pulse Width≤10msec duty≤1/10

- * All high power emitter LED products mounted on aluminum metal-core printed circuit board, can be lighted directly, but we do not recommend lighting the high power products for more than 5 seconds without a appropriate heat dissipation equipment.
- * Re-flow,wave peak and soak-stannum soldering etc.is not suitable for this products.
- * Suggest to solder it by professional high power LED soldering machine.
- * Can use invariable-temperature searing-iron with soldering condition:≤260 degree less than 3 seconds.

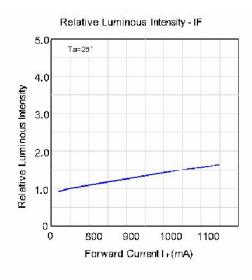


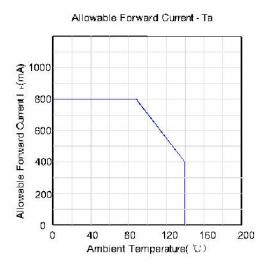
Under Development

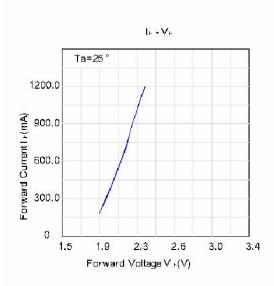
Mass production

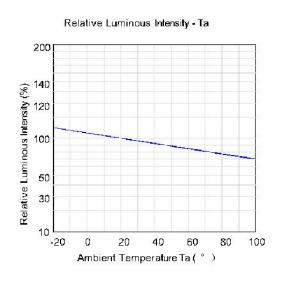
High Power Emitter LED P/N:EGNH3EEC (Green)

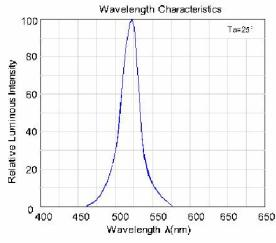
Typical Optical/Electrical Characteristics Curves (T_J=25℃ Unless Otherwise Noted)











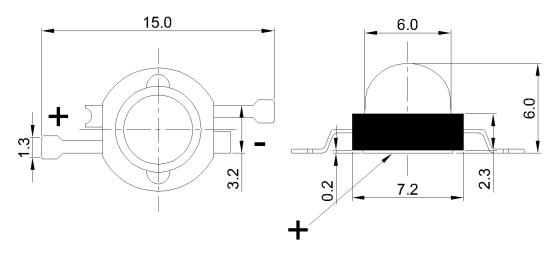


Under Development

Mass production

High Power Emitter LED P/N:EGNH3EEC (Green)

Package Dimensions



Notes:

- 1. All dimension units are millimeters.
- 2. All dimension tolerance is ±0.2mm unless otherwise noted.

Tape Specifications(Units:mm)

